

Technical Data

June 2018

Engine	Alternator	Generator Model	
Germany MTU 20V4000G83L	Leroy-Somer LSA 53.2 M12	FB3500X-M / Open	TMT3500XC / Silent

60Hz/1800R.P.M	3-Phase	Power Factor	Emissions	
00112/10001X.1 .WI	J-i iiase	Factor Cos Φ = 0.8	EPA Tier 2	

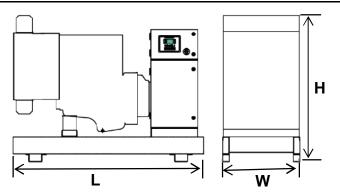
RATINGS	Prime Power (PRP)		Standby Power (ESP)		Rated Current	Fuel Consumption
RATINGS					Amps	@100% Load
Voltage (V)	kWe	kVA	kWe	kVA	(A)	L/h
380/220	2800	3500	3120	3900	5317.9	707.0
440/254	2800	3500	3120	3900	4592.7	707.0
220/127	/	/	/	/	/	/
230/132	/	/	/	/	/	/



Key Features:

- High efficient water cooled diesel engine.
- Single bearing with brushless alternators (Class H, with AVR).
- Radiator with pressure cap and drain point.
- Fully guarded engine-driven fan.
- Fully welded steel skid base with lifting holes and fork lift legs.
- Integral fuel tank with filler cap and gauge (≤650kVA).
- Heavy duty rubber anti-vibration mountings.
- 24V maintenance free starter battery and connecting cables.
- Separate engine-driven battery charging alternator.
- Spin on oil and fuel filters and dry type air filter element.
- Industrial silencer (15dBA reduction) supplied loose.
- Auto start control system with LCD show.
- Battery charger provided.
- Main line 3P circuit breaker.
- Rigorous factory test wiring with IEC standard.
- Operation & Maintenance manual & Wiring diagrams.
- Wide range of optional extra features available.

Photo For Reference Only



Overall Dimensions & Weights - Open Set				
Length (L)-mm:	7600			
Width (W)-mm:	3100			
Height (H)-mm:	3100			
Dry Weight-kg:	18000			

Ratings: All three phase generator sets are rated at 0.8 power factor. All single-phase generator sets are rated at 0.8 or 1.0 power factor.

Prime Power: Available continuously at variable load in lieu of commercially purchased power for an unlimited number of hours per year accordance with ISO8528-1, and an overload of 10% permitted for one hour in every twelve hours of operation in accordance with ISO 3046-1.

Standby Power: Emergency Standby Power in variable load applications in accordance with ISO8528-1 in the event of a utility power failure. No overload available for this service as relevant alternators are peak continuous rated at 27 °C.

TIDE Power reserves the right to change the design or specifications without notice and without any obligation or liability.

		Units	СР	FSP	
	Frequency	Hz	60		
	Engine Speed	r/min	1800		
	Cylinders / Type		20 cyl / 90° V ang	le / 4-stroke	
	Aspiration		Exhaust turbo charger and wa	ater Charge air Cooling	
0	Governor Type		ECM		
General Performance	Bore / Stroke	mm	170 / 21	0	
enomiance	Displacement	Litres	95.4		
	Compression Ratio		16.5:	1	
	Engine Power	kWm	3010	3490	
	Mean Piston Speed	m/s	12.6		
	Brake Mean Effective Pressure without Fan	bar	21	24.4	
	Fuel Consumption at 110% Prime Power	Litres/hour	840.0		
	Fuel Consumption at 100% Prime Power	Litres/hour	707.0		
- 10 1	Fuel Consumption at 75% Prime Power	Litres/hour	530.0		
Fuel System	Fuel Consumption at 50% Prime Power	Litres/hour	376.0		
	Fuel Consumption at 25% Prime Power	Litres/hour	216.0		
	Standard Fuel Tank Capacity	Hours / Litres	N/A		
	Intake Air Depression (New Filter)	mbar	15		
Air System	Intake Air Depression, Max.	mbar	50		
	Combustion Air Volume Flow	m³/s	4.1	4.5	
	Exhaust Gas Flow	m³/s	10.2	12.1	
Exhaust	Exhaust Gas Temperature	°C	475	540	
System	Exhaust Back Pressure	mbar	30		
	Exhaust Back Pressure, Max.	mbar	85		
	Engine Oil Capacity, Initial Filling	Litres	390		
011.0	Maximum Oil Pan Capacity	Litres	340		
Oil System	Minimum Oil Pan Capacity	Litres	245		
	Lube Oil Operating Temp.Before Engine, from \sim To	°C	88~98		
	Engine coolant capacity (without cooling equipment)	Litres	205		
Cooling	Intercooler Coolant Capacity	Litres	55		
System	Coolant temperature after engine, alarm~shutdown	°C	102~104		
	Coolant Temperature	°C	95		
- 1	Electrical System Voltage	V	24		
Electric	Battery		Maintenance-free		
System	Connecting Cables		Auailab	le	
_	Radiation and Convection Heat	kW	105	105	
Energy	Energy Heat Dissipated by Engine Coolant kW 1190		1460		
Balance	Charge-Air Heat Dissipation	kW	820	990	

Alternator			60Hz/1800R.P.M
		Units	
	Manufacture / Brand		Leroy-Somer
	Model		LSA 53.2 M12
	Coupling / No. of Bearings		Direct / Single Bearing
	Phase / Poles		3-Phase / 4-Pole
	Power Factor		$Cos \Phi = 0.8$
General Data	AVR Regulation		Yes
General Data	Voltage Regulation		± 0,5 %
	Insulation Class		Н
	Drip Proof		IP23
	Excitation		AREP
	Altitude	m	≤1000
	Overspeed	min ⁻¹	2250

Controller Model / ComAp	EC 2.0 /	EC 3.0 /	EC 4.0 /	EC 5.0 /
Controller Moder / ContAp	Nano Plus	AMF20	AMF25	IG-NT
	Intel Nano" Guele	InteliLite" ANS 20 Condo	IntellLite" AllF 25 ComAp	InteliGen" ComAs
Controller Photos	(6)	E SERVICIO DE CONTROL		
		110 110 110	↑	
Standard Supply	×	×	•	0
Viewable Parameters				
Phase Voltage	×	3	3	3
Current	Instrumentation	•	•	•
requency	•	•	•	•
Active Power	×	•	•	•
Reactive Power	×	•	•	•
Apparent Power	×	•	•	•
Power Factor	×	•	•	•
Electric Energy Metering	×	•	•	•
	^		-	
Generator Protection		_		
Abnormal Voltage	•	•	•	•
Over-current Warning	×	•	•	•
Over current Protection	•	•	•	•
Over Frequency Protection	•	•	•	•
Short Circuit Protection	MCCB / ●	MCCB / ●	MCCB / ●	MCCB / ●
Engine Figure				
Oil Pressure	•	•	•	•
Vater Temperature	•	•	•	•
Fuel Meter / Fuel Sensor	●/○	●/○	●/○	●/○
Speed	•	•	•	•
			-	
Sattery Voltage	•	•	•	•
Elapsed Time	•	•	•	
Engine Protection				
Low Oil Pressure Warning	×	•	•	•
Low Oil Pressure Protection	•	•	•	•
High Temperature Warning	×	•	•	•
High Temperature Protection	•	•	•	•
Overspeed Warning	×	•	•	•
Overspeed Protection	×	•	•	•
Alternator Charger	•	•	•	•
Functions				
Remote Start	•	•	•	•
AMF (Auto Main Failure)	•	•	•	•
Programmable Intput	•	•	•	•
Programmable Output	•	•	•	•
Expand Module	×	0	0	0
Communication Function	×	0	0	●/ RS232 / 485
Communication Port	USB	0	0	RS232 / 485
CAN	•	×	•	•
Service Indicate	×	×	•	•
Fault History	•	•	•	•
Gen-Gen Synchronising	×	×	×	•
	^	^	^	_

Remark: Standard Supply

O Available as Optional

"Ensure a quieter life with our sound attenuation system."

Features:

Extremely Rugged & Highly Corrosion Resistant Construction

- ISO CSC certified container.
- Body made from 2.0mm sheet steel components marine class painting.
- Fuel tank installed inside container for your option.
- Excellent design and craftmanship
- Compact structure and longer service life
- Residential silcencer to made sure the sound level.
 (Box type internal for option)
- Stainless steel locks and cast-iron hinges to withstand corrosive conditions.



Easy Commissioning and Maintenance

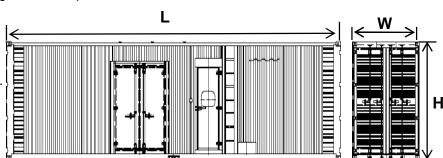
- Floor standing control panel inside, easy reachable electrical power connections board.
- Access doors either side with emergency panic release buttons.
- Radiator fill access through cover in container roof.
- Lube oil drain and radiator drain.
- Manual lube oil pump for option.
- Ladder provided to easily maintain.

Security and Safety

- Earth leakage protection.
- 50mm non-inflammable rock wool sound absorber.
- Skid proof plated floor.
- Control panel viewing window in a lockable access door.
- Emergency stop button mounted on either side.
- Emergency DC lighting above each door, integrated AC and DC lighting in the generator set compartment and power distribution system.
- Fuel fill and battery can only be reached via lockable access doors.
- Exhaust silencing system enclosed for operator safety
- Efficient management of cooling air to avoid high water temperature, reliable operation under harshest conditions.

Transportability

Lifting four points on top to move genset easily.



Dimensions	Weight	Noice Level	Base Tank @100% Load	
(L x W x H) mm	kg	dB(A) at 7m	Hours	Litres
12192 x 3000 x 4352	29000	≤85	N/A	N/A

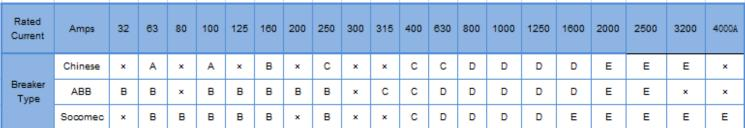


Tide Power offers not only a changeover switch but also an integrated mains detection and switch system for your 24 Hour Power Protection. The system enables automatic start-up and operation of the generating set in the event of a mains power failure, overvoltage or loss of a mains automatic re-transfer once it come back.

System Advantages

- Automatically transfer and re-transfer load from main power to gen-power without operator intervention.operation (Both automatic and manual).
- ATS Controller (AMF function), seamless integration with AMF25
- Available from 32 4000A, better protection for 4 pole switch.
- Available in standard, bypass isolation and service-entrance configurations.
- Configurable in open, closed and programmed transition operating modes.
- Designed to interface seamlessly with TIDE POWER generators and switchgear.
- Drip proof IP42 enclosure.
- Easy installation: wall-mounted & floor standing
- Comes fully loaded with the technology to do the job.

50/60 Hz, 32-4000 Amps



Dimensions: mm

A: 400×200×500

Genset:

B: 500x300x650

C: 600×400×1200

D: 800×600×1400

E: 1000×800×1600

Optionals (All depends)

Materials & Miscellaneous

- Marine class painting and other special painting
- Standard accoustic enclosure genset
- Extended warranty
- Extended factory test
- Additional sensors
- Off road trailer type
- Standard ATS
- Mounted fire extinguisher
- Additional vibration isolation
- Wooden case packaging
- Tide Power tool kit
- Additional operation manual
- Nylon canvas wrapped packaging
- Iron shelf for double stack shipping
 - Water jacket heater
- Additional CE features selection.

Custom-Made solutions

Genset:

Materials & Miscellaneous

- On road trailer (EU) type
- Rental type genset
- Mining type genset
- Marine type genset
- High temp. Radiator for silenttype genset
- EPA series gensets



Optionals (All depends)

Custom-Made solutions

Diesel Engine/ Baseframe Mounted Accessories:

Cooling System

- Engine heat guards
- Low coolant level alarm & shutdown (Depends on engine series)
- High temp. & Anti-erosion radiator upgrade for open type genset
- 50% antifreeze @-36°C

Filters

- Extra air filters for time-maintenance
- Double heavy duty air filters
 - Extra fuel filters for time-maintenance
 - Extra oil filters for time-maintenance

Exhaust

- Residential silencer for open type genset
- Stainless steel silencer and kits
- Heat protection guard

Fuel & Oil

- Separated / External fuel tank
- Water fuel separator
- 3 way fuel valve
- Manual bypass valve
- Lub oil make up tank
- Lub oil drain pump
- Fuel level sensor
- Fuel cooler
- Automatic remote fuel supply with fuel level switch
- & low fuel level alarmshutdown.
- Coolant heater 220/240V
- Lub-oil heater for severe cold weather

Starting & Charging

- Bulk starting battery -17°C below
- Battery removal switch
- Battery heater

Control System & Power Termination:

Control System & Breakers

- Different functional modules with
- Tide Easycon refer to other table
 - Mounted audible and visable llighting
 - Control panel cover (80kva or below)
 - Motorized circuit breaker 3 Poles
 - Motorized circuit breaker 4 Poles
 - ACB 3 Poles - MCCB 4 poles
 - Different breaker brands, like ABB etc
 - Leakage protection switch

Diesel Engine/ Baseframe Mounted Accessories:

Cooling System

- Anti-erosion radiator for silent type genset
- Remote radiator with heat exchanger
- Remote cooling tower with heat exchanger

Filters

Mounted heavy duty air filter

Exhaust

- Mounted heavy duty air filter

Fuel & Oil

- Bulk base fuel tank
- Bunded base fuel tank

Starting & Charging

- None

Control System & Power Termination:

Control System & Breakers

Various standard sockets mounted outside the enclosure

Optionals (All depends)

Custom-Made solutions

Brushless Alternator:

Brushless Alternator:

- 12 Lead stator (change voltage depends)

- Interchangeable S.A.E flanges and drive discs
- Convenient filters on air inlets and outlets
- Coastal type [] Alternator painting color P.M.G or auxiliary
- AREP for Leroy-Somer only
- Shunt trip
- Exterior potentiometer
- Auxiliary contacts and double bearing
- Anti-condensation heater
- Stator thermal protection
- Quadrature droop kits

Enclosure & Canopy:

Enclosure & Canopy:

Weather protective & Sound proof

- R series
- ISO 20ft containerized
 - ISO 40ft containerized
- Stainless steel locks and hinges

Weather protective & Sound proof

- Super silent enclosure
- Weather proof enclosure
- Flat sponge sound absorber enclosure
- Porous sheet with rockwool sound absorber enclosure

Temperature rise class F Marine type alternator IP upgrade I

Please refer to Tide Power sales department for full details of the above options.

Warranty

Tide Power distributor, dealer, or authorized representative performs startup within 6 months of the date of shipment from the factory, warranty coverage will begin on the startup date (Register the startup date to Tide with in 6 month is essential and can be enforced). This warranty does not apply to malfunctions caused by damages, unreasonable use, misuse, repair or service by unauthorized persons, or normal wear and tear.

Warranty Coverage

Generators used to commercial utility source: One (1) year or 1000 hours (whichever occurs first) from date of shipment from the factory or registered startup date.